PAUL KLEE "A LINE IS A DOT THAT WENT FOR A WALK"

(18 December 1879 – 29 June 1940) was a Swiss-German artist. His highly individual style was influenced by movements in art that included Expressionism, Cubism, and Surrealism. He used expressive shape and continuous line to create unique and whimsical compositions.



"RICH HARBOUR," 1938



"A Young Lady's Adventure," 1922




"Burdened Children," 1930



"THE PROTECTOR," 1926

MODIFIED CONTINUOUS LINE DRAWING



A continuous line drawing is one in which a single, unbroken line is used to develop the image.

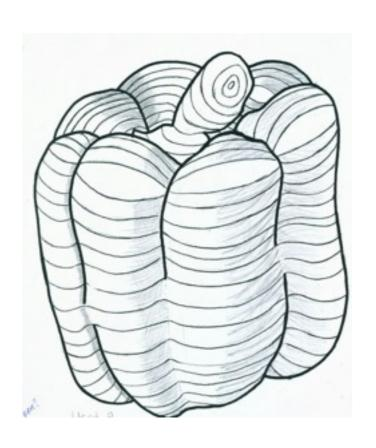
Many continuous line drawings can stand on their own as finished works of art.

Continuous line drawing forces the artist to closely observe the perceived lines of the subject. The drawing focuses on contour, form and texture of the object.





- WHAT DO THESE HAVE IN COMMON?








CONTINUOUS LINE CAN BE EXPRESSIVE TOO!





MODIFIED

CONTINUOUS LINE DRAWING PERCIEVED LINES



TRY WITH A PARTNER

